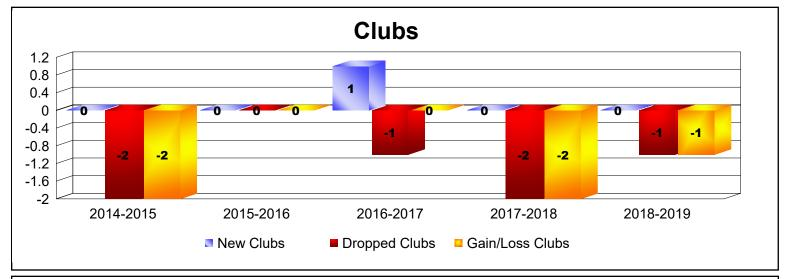
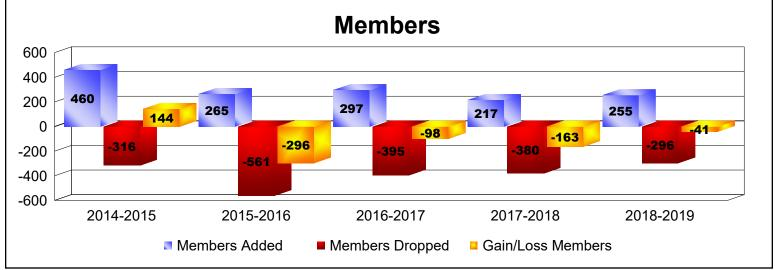
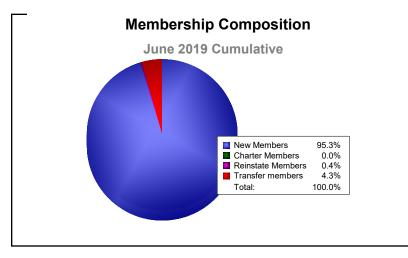
District 334 C

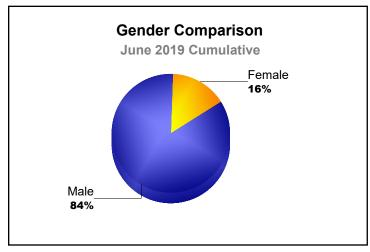
As of June 2019 Cumulative

Year	New Clubs	Dropped Clubs	Gain/ Loss Clubs	New Members	Charter Members	Reinstate Members	Transfer Members	Total Member Added	Total Members Dropped	Gain/ Loss Members
2014-2015	0	-2	-2	456	0	2	2	460	-316	144
2015-2016	0	0	0	259	0	0	6	265	-561	-296
2016-2017	1	-1	0	263	23	1	10	297	-395	-98
2017-2018	0	-2	-2	193	0	7	17	217	-380	-163
2018-2019	0	-1	-1	243	0	1	11	255	-296	-41
Average	0	-1	-1	283	5	2	9	299	-390	-91









MBR0065 Page 1 of 1 10/23/2019 1:29:18PM